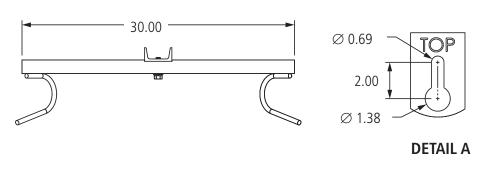
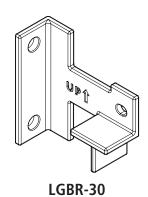
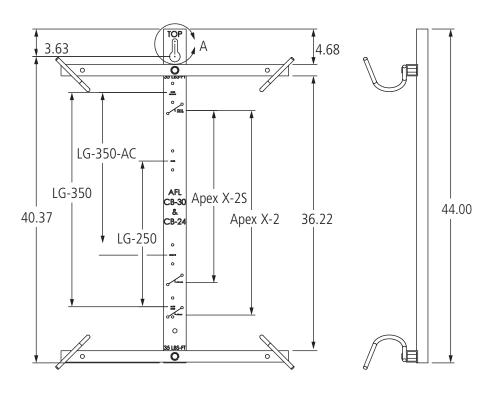


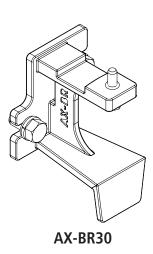
Installation Instructions

CB-30-3AL Coil Storage Bracket with LGBR-30/AX-BR30 Enclosure Brackets









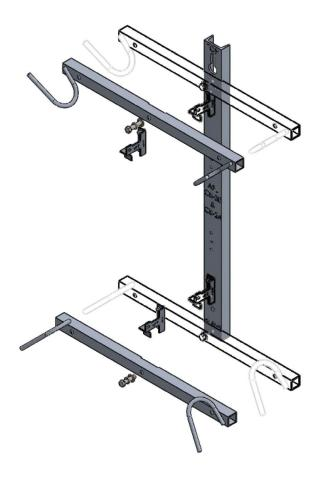
NOTES

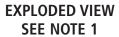
- 1. Place square tube assemblies in location as shown.
- 2. Stainless steel bolts to be torqued to 40 lbs-ft.
- 3. Coil bracket must be assembled as shown using all components to achieve proper cable bending radius.
- 4. Install LGBR-30/AX-BR30 bracket using appropriate mounting holes as shown.



Installation Instructions (cont.)

CB-30-3AL Coil Storage Bracket with LGBR-30/AX-BR30 Enclosure Brackets







ISOMETRIC VIEW